The eBusiness Pass




Enhancing Trust in Business

Topics

- I. Who are we?
- II. Challenges in Africa
- III. VoLo Solutions
- IV. The eBusiness Pass
- V. The eBusiness Pass Dashboard
- VI. Detailed Infographics
- VII. Geo Infographics
- VIII. Geolocation map
- IX. Illustrations

Who are we?



VoLo Africa is a venture formed to address the trust information needs in Africa.

We have offices in Dakar – Senegal, Banjul – Gambia, and Washington DC – USA.

Our solutions have been deployed globally across multiple borders for almost 10 years.

Challenges in Africa

VoLo realized that:

Identification problems are at the heart of African under-development

Lack of addressing system provides additional burdens

Many systems
cannot scale
because of
unreliability of data

These circumstances disenfranchise those at the bottom of the financial pyramid, including the majority of women

VoLo Solutions

Challenges

Documents are issued with inaccurate information through bribery and corruption



Index all documents and information on biometrics

Advances in printing technology has made it cost effective to forge poor quality official documents



Issue high quality and secure V-TIP Cards that are difficult and expensive to counterfeit

Poor data entry practices introduce errors in the data stream



Use software heuristics to increase accuracy of data entry

The eBusiness Pass

Business Intelligence

eBusiness Pass is a business intelligence and operations platform that allows companies to access multiple opportunities for growth.

Real Time

eBusiness Pass links businesses (especially MSMEs) with their business partners (eg. Banks) and clients on real time.

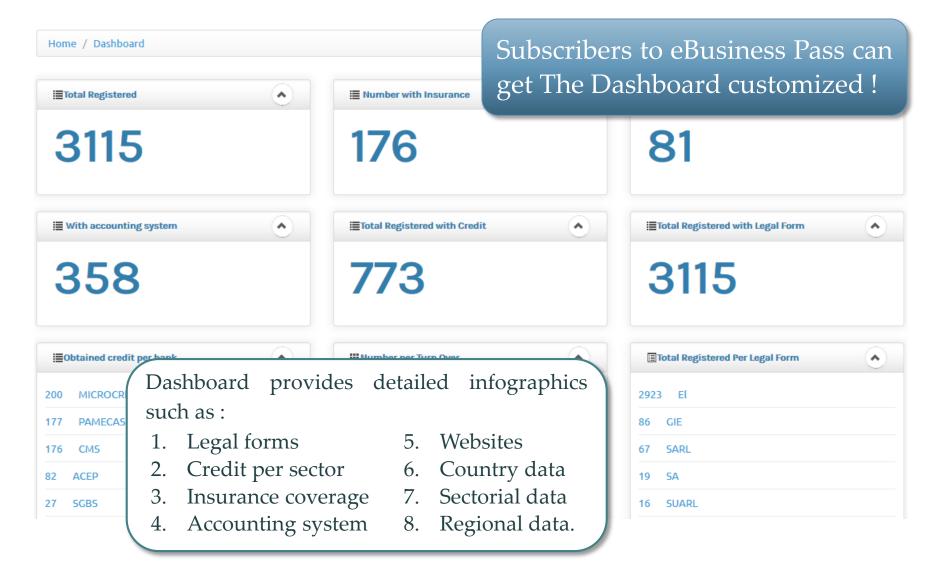
Ranking

It shall also allow businesses to be ranked by both clients and partners, which reflects on the number of eBusiness Pass Shields they can get.

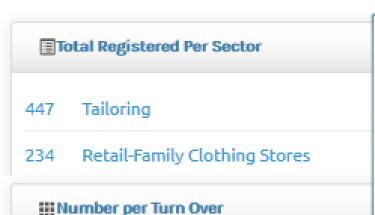
& Trust

The key feature of the product is that it creates trust between a business and their partners / clients by providing multiple verifiable information about the business such as GPS location, address, ownership, sector, turnover, etc.

The eBusiness Pass Dashboard

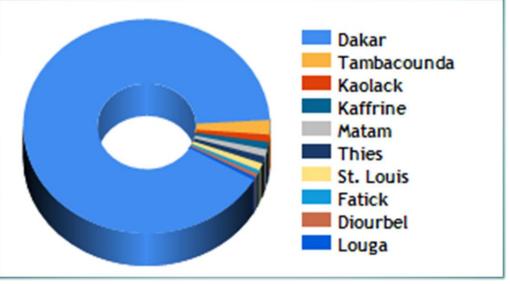


Detailed Infographics



1287 < 500 000

914 500 000 — 750 000



200 MICROCRED

177 PAMECAS

The data collected offers access to a varied breakdown of the market. Each category has been customized according to country-specific business requirements.

Geo Infographics



Geolocation map



Illustration: Communications services

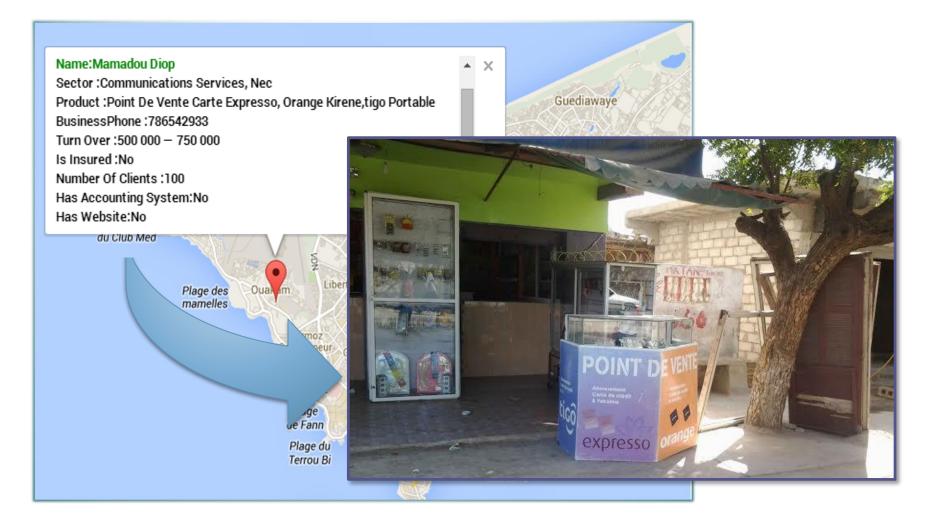


Illustration: Building Materials & Hardware store

